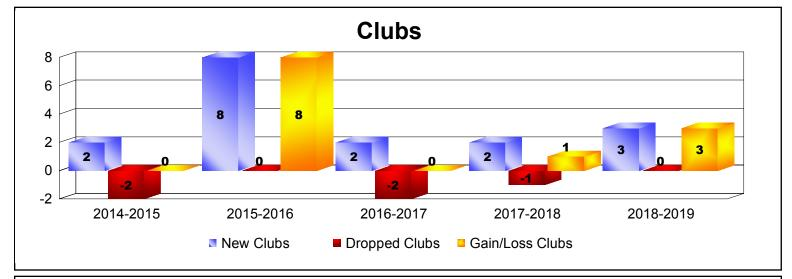
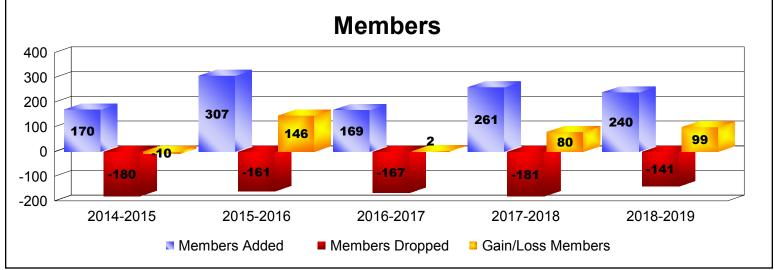
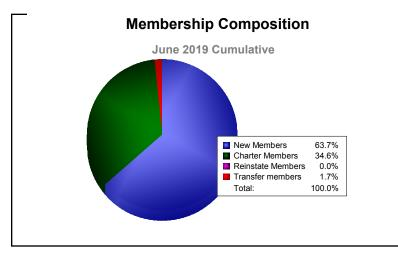
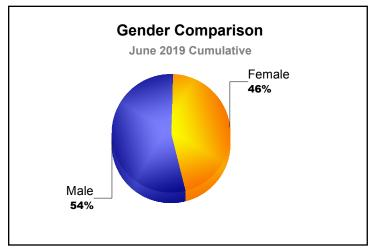
District 124 As of June 2019 Cumulative

Year	New Clubs	Dropped Clubs	Gain/ Loss Clubs	New Members	Charter Members	Reinstate Members	Transfer Members	Total Member Added	Total Members Dropped	Gain/ Loss Members
2014-2015	2	-2	0	101	59	8	2	170	-180	-10
2015-2016	8	0	8	119	179	6	3	307	-161	146
2016-2017	2	-2	0	118	46	2	3	169	-167	2
2017-2018	2	-1	1	181	75	3	2	261	-181	80
2018-2019	3	0	3	153	83	0	4	240	-141	99
Average	3	-1	2	134	88	4	3	229	-166	63









MBR0065 Page 1 of 1 10/3/2019 3:08:28PM